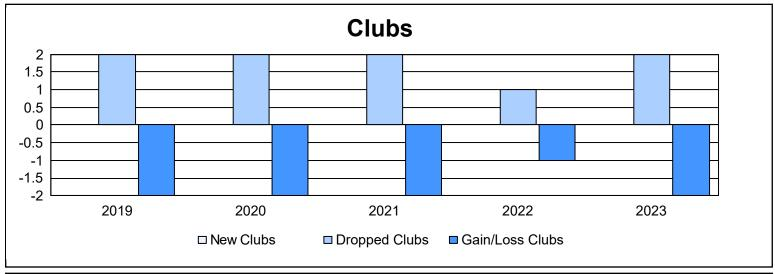
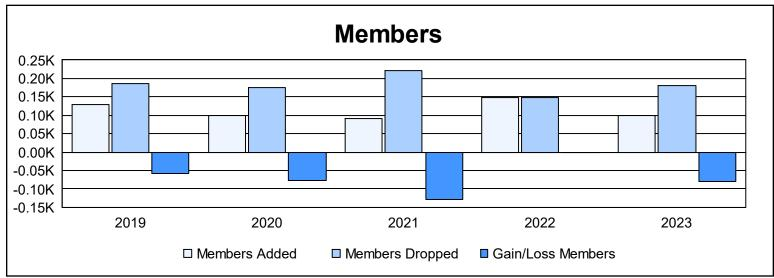
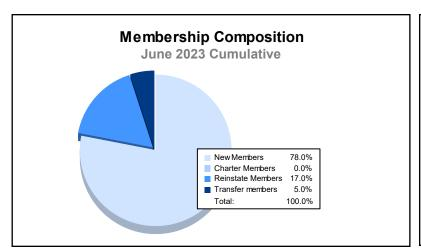
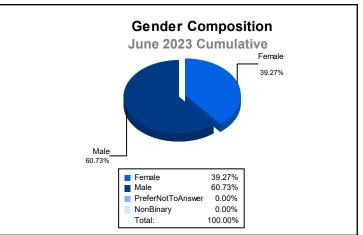
District 3 SW As of June 2023 Cumulative

Year	New Clubs	Dropped Clubs	Gain/ Loss Clubs	New Members	Charter Members	Reinstate Members	Transfer Members	Total Member Added	Total Members Dropped	Gain/ Loss Members
2018-2019	0	2	-2	121	0	3	5	129	187	-58
2019-2020	0	2	-2	81	1	15	1	98	176	-78
2020-2021	0	2	-2	81	0	5	6	92	221	-129
2021-2022	0	1	-1	121	0	23	3	147	149	-2
2022-2023	0	2	-2	78	0	17	5	100	181	-81
Average	0	2	-2	96	0	13	4	113	183	-70









MBR0065 Page 2 of 2 10/6/2023 2:52:41PM